
Student Does Teacher Does What should you be doing? What will I be doing? Marthea Raney Ed.D, Principal **Dovie Smith, Instructional Coach**






Beginning of the Day

ELAWSONACADEMY

You will...

- \checkmark enter the room quietly
- ✓ greet the teacher and your friends with a smile and "Good morning!"
- ✓ put away your backpack and outside clothing in the designated area
- $\checkmark\,$ place your homework where it belongs
- $\checkmark\,$ find your space and begin the day's work

- greet you as you enter the room
- ➤ collect notes from parents
- ➢ give you directions to start the day








ELAWSONACADEMY

You will...

- ✓ prepare the appropriate content materials and tools for your class
- $\checkmark~$ get focused and be ready to begin
- ✓ listen to or read teacher's directions
- complete what you have been assigned **quietly** and **carefully**
- ✓ If you finish early?
 - Sit quietly and wait for teacher's directions

give you directions for days work

- assist you with questions about morning
 work and check it over/discuss it with you
- be tracking respectful and responsible student behavior



Whole Group Lesson



ELAWSONACADEMY

You will	I will
\checkmark sit in your own space	be at the front of the whole class
✓ be respectful and responsible by	present a quick mini lesson on something that is
maintaining good eye contact	important to <u>ALL</u> students
being a good listener and not	answer any questions you may have
interrupting	allow you to have discussions with your
asking questions if you do not	classmates about what we are learning (<i>just wait for my signal!</i>)
understand (yes, that is OK!)	 give directions for what comes next
✓ help a friend if she/he does not understand	> be tracking respectful and responsible student
\checkmark listen carefully to instructions for what	behavior as I work with my small groups
comes next	

Small Groups & Rotations



You will...

- I will...
- go to each station in which you have
 work to complete or to which you have
 been assigned
- complete all work at your station quietly and carefully
- ✓ ask three (3) peers for help before asking the teacher (*YES*! *It is OK to ask questions*!)

Quietly raise your hand for asking questions when with a small group

- > be working with a small group of students
- > work with individual students on specific skills
- answer your questions after you have asked three (3) peers
- be tracking respectful and responsible student behavior as
 I work with my small groups

Hallways & Restroom Breaks



You will	I will
Hallways:	Hallways:
✓ walk quietly in line with your class	make sure all students are walking in line students on the right
\checkmark stay on the right side of the hallway	side of the hallway
\checkmark keep your hands to yourself folded in front of you	address any behavioral issues that may place student safety at
\checkmark remain quiet to respect other classes that are still in session	risk
Restrooms:	be tracking respectful and responsible student behavior
\checkmark wait until you are allowed to go into the restroom	Bathrooms:
\checkmark go to the restroom quickly and quietly	allow each student to use the restroom
 ✓ discard of items appropriately 	\succ address any issues that occur in the restroom that may place
\checkmark Notify the teacher if there is a problem in the restroom	student safety at risk

- \checkmark wash and dry your hands
- ✓ get back in line quickly

Lunchroom 🔀




ELAWSONACADEMY

You will...

- ✓ walk into the lunchroom in a quiet orderly manner
- stay in the lunch line quietly (*It is OK to talk, just be sure to not become loud or unruly*
- ✓ Keep your hands and feet to yourself
- sit next to friends that help you make great decisions or classmates you would like to get to know
- ✓ talk to friends right next to you and use an indoor voice
- ✓ stay in your seat unless you have permission to get up
- ✓ keep your lunch area clean
- not play with food or waste food you do not want to eat
 (*It is OK if you do not want to eat something*)
- ✓ Line oderly up for dismissal

- remind you of all lunchroom rules
- > walk you to the lunchroom on time
- make sure you are in the correct lunch line or the correct grade level lunch table before leaving
- meet the class up on time in the lunchroom
- escort the class quietly to the classroom







ELAWSONACADEMY

You will...

- ✓ make sure your space is clean and organized
- ✓ complete your class manager job if you have one
- ✓ make sure you have your homework or the directions for homework
- sit quietly until you are dismissed (*Is it OK to talk? Absolutely! Just make sure you are using your inside voice so we can hear all pm announcements!*)
- \checkmark say goodbye to and your friends as you leave
- All bus riders are to board the appropriate and be seated quietly
- All car riders are to wait at the designated area at the front campus

- monitor to make sure all student spaces are clean and organized
- make sure you are completing your class job, if you have one
- > Make sure all homework has been distributed
- Review and summarize the days lesson activities and share steps the next day

